Port Macquarie-Hastings

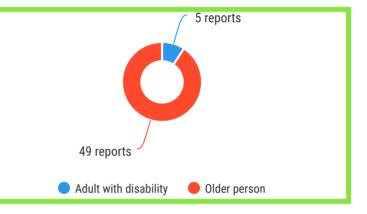




The Ageing & Disability Commission (ADC) received 54 reports related to allegations or concerns of abuse, neglect or exploitation of an older person or adult with disability from Port Macquarie-Hastings in 2020*.

90%

of reports received in this LGA related to an older person.*



Of reports relating to adults with disability*

80% were female

Of reports relating to older people*

51%

were female

60%

of reports about adults with disability were made by a paid worker^



32% of reports came from the adult

child of the older person

24% of reports about older people came from a paid worker[^]

from the adult experiencing 18% abuse themselves



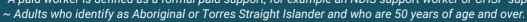
reports came from adults who identified as Aboriginal or Torres Strait Islander~

report involved an adult who spoke a language other than English at home*



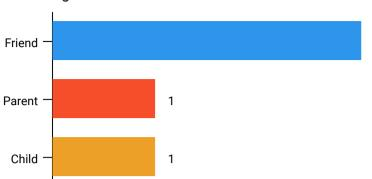
^{*} Information taken from the Ageing & Disability Commission data collected between 1 January - 31 December 2020 where the location of the adult identified in the report was known.

[^]A paid worker is defined as a formal paid support, for example an NDIS support worker or CHSP support worker.





Reports about adults with disability most commonly involved friends* as the subject of allegation.



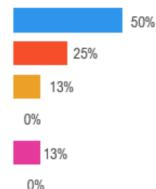
73% of reports about older people involved family members, mainly adult children followed by the adults spouse or partner,* as the subject of allegation.



Older persons

36% reported types of abuse 33% 13% Financial abuse Psychological abuse Neglect Physical abuse Sexual abuse

3



Adults with disability

The most commonly reported types of abuse towards adults with disability were withholding person's money and verbal abuse.*`

towards older people were **verbal abuse**. restricting access to family/others and financial exploitation.*`

The most commonly

What else do we know about the Port Macquarie-Hastings community?

Other

26% of the population are over the age of 65₁



There are more women than men over the age of 851

Female



68% of all households are

family households 28% are single person households and 3% are group households,



4.5%

of households speak a language other than English₂



[`]The ADC classifies abuse into 5 broad categories, with a list of signs to indicate the type of alleged abuse reported. 1 2016 Population data by LGA data



