City of Newcastle

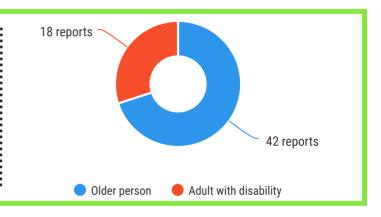




The Ageing & Disability Commission (ADC) received 60 reports related to allegations or concerns of abuse, neglect or exploitation of an older person or adult with disability from Newcastle in 2020*.

70%

of reports received in this LGA related to an older person.*



Of reports relating to adults with disability*

33%

were female

Of reports relating to older people*

64%

were female

of reports about adults with 69% disability were made by a paid worker^



35% of reports about older people came from a

paid worker[^]

16% from the adult experiencing

abuse themselves

14% of reports came from the adult child of the older person



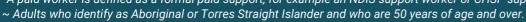
reports came from adults who identified as Aboriginal or Torres Strait Islander~

reports involved an adult who spoke a language other than English at home*



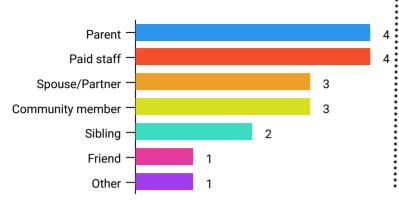
^{*} Information taken from the Ageing & Disability Commission data collected between 1 January - 31 December 2020 where the location of the adult identified in the report was known.

[^]A paid worker is defined as a formal paid support, for example an NDIS support worker or CHSP support worker.





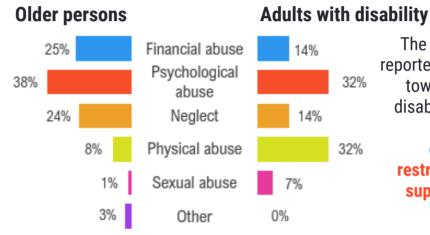
Reports about adults with disability **most commonly involved the parent*** as the subject of allegation.



of reports about older people involved family members, mainly adult children followed by the adults spouse or partner,* as the subject of allegation.



The most commonly reported types of abuse towards older people were verbal abuse, failure to meet support needs and financial exploitation.*



The most commonly reported types of abuse towards adults with disability were verbal abuse, financial exploitation and restricting access to support services.*

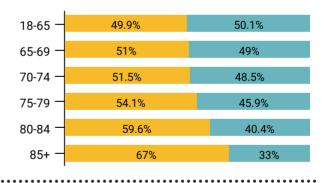
What else do we know about the Newcastle community?

15% of the population are over the age of 65₁



There are more women than men over the age of 851

Female Male



64% of all households are

family households 29% are single person households and 6% are group households²



11%

of households speak a language other than English₂



The most common language spoken at home is **Arabic**₂

