Fairfield City

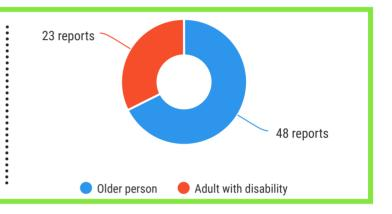




The Ageing & Disability Commission (ADC) received 71 reports related to allegations or concerns of abuse, neglect or exploitation of an older person or adult with disability from Fairfield in 2020*.

67%

of reports received in this LGA related to an older person.*



Of reports relating to adults with disability*

were female

were female

69%

Of reports relating to older people* 64%

were made by a paid worker^

39% of reports about older people came from a paid worker[^]

of reports about adults with disability

20% of reports came from the child of the older person

12% from the adult experiencing abuse themselves



reports came from adults who identified as Aboriginal or Torres Strait Islander~

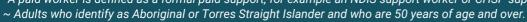
35

reports involved an adult who spoke a language other than English at home with Turkish and **Vietnamese*** the most common languages reported



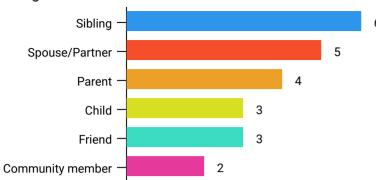
^{*} Information taken from the Ageing & Disability Commission data collected between 1 January - 31 December 2020 where the location of the adult identified in the report was known.

[^]A paid worker is defined as a formal paid support, for example an NDIS support worker or CHSP support worker.





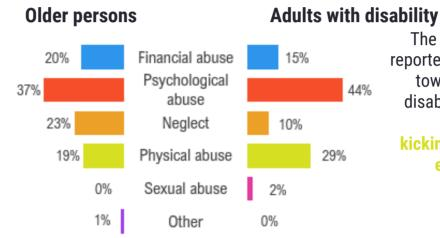
Reports about adults with disability **most commonly involved the spouse and sibling*** as the subject of allegation.



of reports about older people involved family members, mainly adult children followed by the adults spouse or partner,* as the subject of allegation.



The most commonly reported types of abuse towards older people were verbal abuse, failure to meet support needs and financial exploitation.*



The most commonly reported types of abuse towards adults with disability were verbal abuse, kicking/punching and excessive use of force.*`

What else do we know about the Fairfield community?

13% of the population are over the age of 65₁



There are more women than men over the age of 851

Female Male



82% of all households are

family households 15% are single person households and 2% are group households²



75.5%

of households speak a language other than English₂



The most common language spoken at home is **Vietnamese**?

