## **Blue Mountains City**

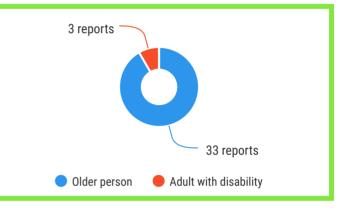




The Ageing & Disability Commission (ADC) received 36 reports related to allegations or concerns of abuse, neglect or exploitation of an older person or adult with disability from the **Blue Mountains City** region in 2020\*.

91%

of reports received in this LGA related to an older person.\*



Of reports relating to adults with disability\*

66%

were female

bility\*

Of reports relating to older people\*

54.5%

were female



of reports about adults with disability were by a paid worker



**24%** of reports about **older people** came from a

paid worker<sup>^</sup>

**30%** of reports came from the

**child** of the older person

from the adult experiencing abuse themselves



report came from adults who identified as Aboriginal or Torres
Strait Islander~

0

reports involved an adult who spoke a language other than English at home



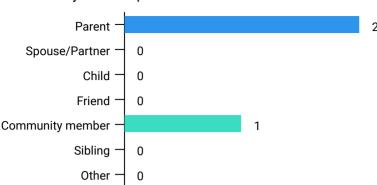
<sup>\*</sup> Information taken from the Ageing & Disability Commission data collected between 1 January - 31 December 2020 where the location of the adult identified in the report was known.



<sup>^</sup>A paid worker is defined as a formal paid support, for example an NDIS support worker or CHSP support worker.

<sup>~</sup> Adults who identify as Aboriginal or Torres Straight Islander and who are 50 years of age and over.

Allegations relating to abuse of an adult with disability most commonly involved the parent\* as the subject of reports.



**Older persons** 

19%

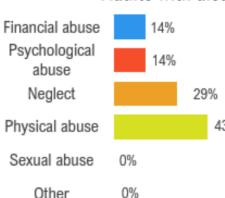
**57.5%** of allegations of abuse of older people involved family members, mainly adult children followed by the adults spouse or partner\*.



The most commonly reported type of abuse towards older people were verbal abuse, failure to meet suppor

needs and financial exploitation.\*

## **Adults with disability**



The most commonly reported type of abuse towards adults with disability were pushing/shoving and failure to meet support needs.\*

## What else do we know about the Blue Mountains community?

18% of the population are over the age of 65<sub>1</sub>



There are more women than men over the age of 851

Male Female



71%

of all households are

family households 25% are single person households and 3% are group households2



8.8%

of households speak a language other than English<sub>2</sub>



