

Ageing and Disability Commission data

April - June 2022

1. Number of calls, enquiries and reports

1.1 Number of calls to the Ageing and Disability Abuse Helpline

Between 1 April and 30 June 2022, the Ageing and Disability Abuse Helpline received **2,930** calls.

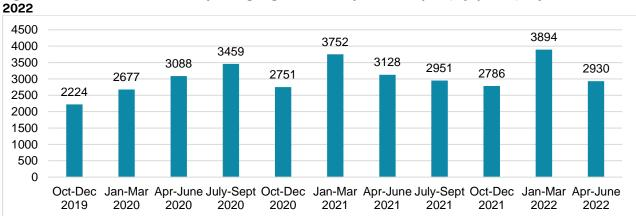


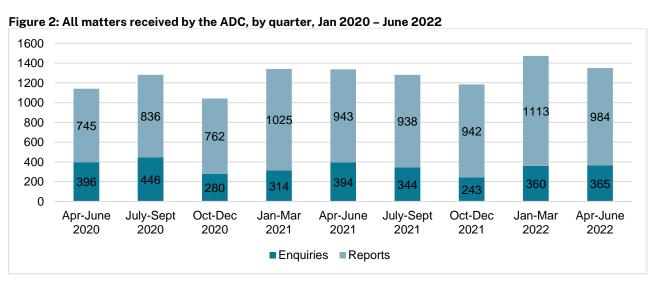
Figure 1: Number of calls received by the Ageing and Disability Abuse Helpline, by quarter, July 2019 – June

1.2 Number of reports and enquiries

Between 1 April and 30 June 2022, the ADC received 1,349 matters, comprising:

- 984 reports under section 13 of the Ageing and Disability Commissioner Act 2019
- 365 enquiries involving 152 general enquiries, and 213 abuse-related enquiries.

The number of matters received in this quarter was 8% lower than the previous quarter (1,473), and 1% higher than the equivalent period last year (1,337).

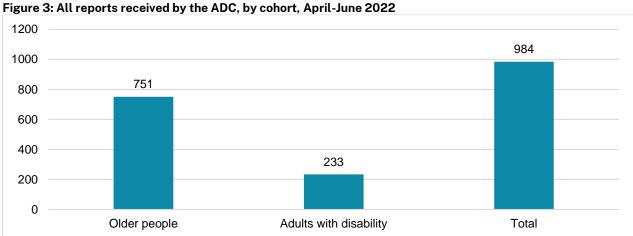


2. Person status and demographics

2.1 Person status

Of the 984 reports received by the ADC in April - June 2022:

- 751 reports (76.3%) involved older people¹, including 229 reports relating to older people with disability
- 233 reports (23.7%) involved adults with disability² who were not older people.



2.2 Aboriginal and Torres Strait Islander background

In 2.4% of reports to the ADC in April – June 2022, the adult with disability or older person was identified as Aboriginal and/or Torres Strait Islander. This is lower than the proportion of reports in 2020-21 (2.9%), but slightly higher than the previous quarter (2.1%).

Table 1: Aboriginal and Torres Strait Islander status of person the subject of a report to the ADC, by person status, April-June 2022

	Older people (n=751)	% of reports about older people	Adults with disability (n=233)	% of reports about adults with disability	All reports (n=984)	% of all reports
Person identified as Aboriginal and/or Torres Strait Islander	18	2.4	6	2.6	24	2.4

2.3 Culturally and linguistically diverse background

In 7% of reports to the ADC in April – June 2022, the adult with disability or older person was identified as having a culturally and linguistically diverse (CALD) background. This is lower than the proportion in reports in 2020-21 (8.1%), but higher than the previous quarter (5.9%).

¹ Adults aged 65 years and older, and Aboriginal and/or Torres Strait Islander adults aged 50 years and older.

² Adults aged 18 years and older with a disability as defined in the *Disability Inclusion Act* 2014.

Table 2: CALD status of person the subject of a report to the ADC, by person status, April-June 2022

	Older people (n=751)	% of reports about older people	Adults with disability (n=233)	% of reports about adults with disability	All reports (n=984)	% of all reports
Person identified as having a CALD background	62	8.3	7	3	69	7

Table 3: Main CALD backgrounds of people the subject of a report to the ADC, by person status, April-June 2022

Older people (n=751)		Adults with disability (n=233)	
Arabic	9	Arabic	4
Greek	9	Samoan	<3
Italian	8	Other	<3
Polish	4		
Mandarin	4		

2.4 Gender

Consistent with reports since the start of the ADC, most (64.7%) of the 751 reports to the ADC about older people in April - June 2022 concerned older women.

Of the 233 reports to the ADC about adults with disability in this quarter, just over half (52.8%) were about women with disability.

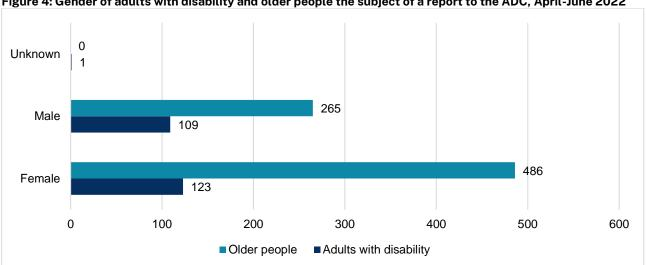


Figure 4: Gender of adults with disability and older people the subject of a report to the ADC, April-June 2022

2.5 Age

The largest proportion of the 751 reports about older people in April – June 2022 related to people aged 75-79 years (17.2%).

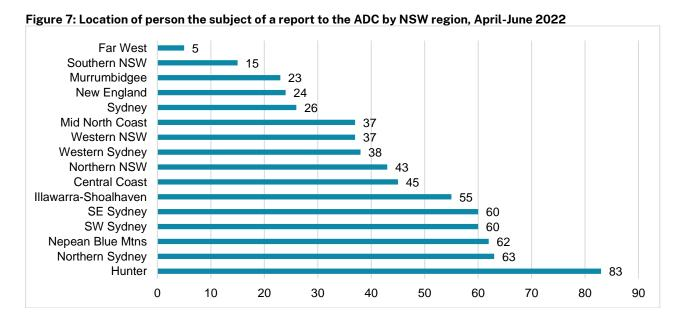
The largest proportion of the 233 reports about adults with disability related to people aged 18-24 years (21.9%).

Figure 5: Age of older people the subject of a report to the ADC, April-June 2022 144 129 140 125 120 103 90 100 80 65 53 60 35 40 20 2 1 0 0 50-54 55-59 60-64 65-69 70-74 75-79 80-84 85-89 90-94 95-99 100+ Not known

Figure 6: Age of adults with disability the subject of a report to the ADC, April-June 2022 60 51 50 43 37 40 30 20 18 20 15 15 12 11 11 10 0 18-24 25-29 40-44 30-34 35-39 45-49 50-54 55-59 60-64 Not known

2.6 Location of person

Of the 676 reports to the ADC in April – June 2022 in which the location of the person was known, regional NSW accounted for just over half of the reports (367; 54.3%). Consistent with previous quarters, Hunter, Illawarra Shoalhaven, and Central Coast were the most common regional areas.



At a Local Government Area (LGA) level, the adults who were the subjects of a report to the ADC in April – June 2022 most commonly lived in the Blacktown, Central Coast, and Wollongong LGAs.

Table 4: Main LGAs of people who were the subject of a report to the ADC, April-June 2022

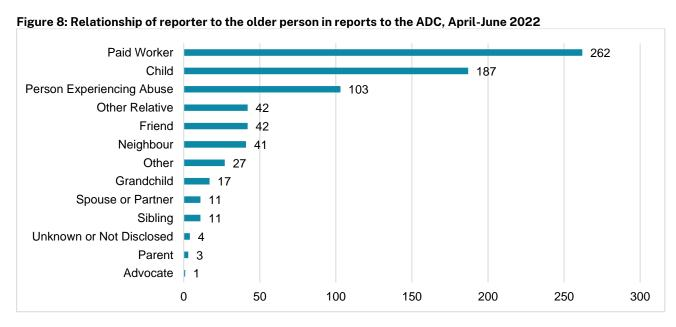
	Local Government Area	Number of cases
1.	Blacktown	40
2.	Central Coast	35
3.	Wollongong	28
4.	Canterbury-Bankstown	26
5.	Lake Macquarie	25
6.	Newcastle	22
7.	Cumberland	22
8.	Parramatta	21

3. Reporters

3.1 Relationship of reporter to the adult

Older people

Paid workers (34.9%) and adult children (24.9%) were the main source of reports to the ADC about older people in April – June 2022. Reports by older people ('person experiencing abuse') accounted for 13.7% of the 751 reports about older people in this quarter.



Adults with disability

Paid workers were the main source of reports to the ADC about adults with disability in April – June 2022, accounting for almost two-thirds (63.5%) of the 233 reports. Adults with disability ('person experiencing abuse') were the reporters in 17.2% of reports received about adults with disability this quarter.

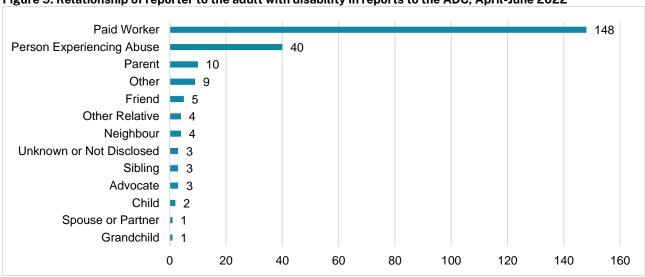


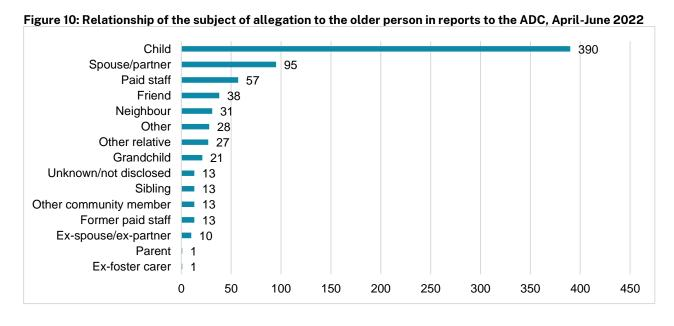
Figure 9: Relationship of reporter to the adult with disability in reports to the ADC, April-June 2022

4. Subjects of allegation

4.1 Relationship of the subject of allegation to the adult

Older people

Half (51.9%) of the 751 reports to the ADC about older people in April – June 2022 pertained to the person's adult children. All up, relatives³ were the subjects of allegation in 60.2% of the reports about older people in this quarter. Allegations against a spouse or partner (or exspouse/ partner) featured in 14% of the reports about older people.



³ For the purposes of our analysis, 'relatives' does not include the adult's spouse/partner or ex-spouse/partner.

Adults with disability

One-third (33%) of the 233 reports to the ADC about adults with disability in April – June 2022, the allegations pertained to the adult's parent(s). All up, relatives⁴ were the subjects of allegation in 51.5% of the reports about adults with disability in this quarter. In 11.2% of matters, the adult's spouse or partner (or ex-spouse/partner) was the subject of the allegations.

Parent 77 Paid staff 34 Spouse/partner 23 Sibling 19 Child Other Friend 13 Other community member Unknown/not disclosed Other relative Neighbour Ex-spouse/ ex partner Former paid staff Ex-foster carer Grandparent 10 20 30 40 50 60 70 80 90

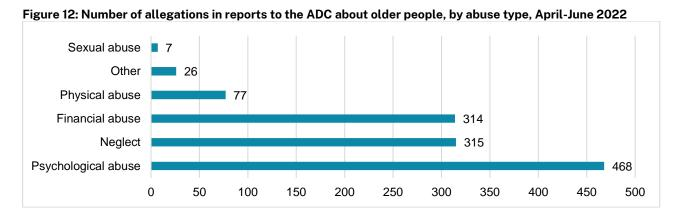
Figure 11: Relationship of the subject of allegation to the adult with disability in reports to the ADC, April-June 2022

5. Type of alleged abuse

Most reports to the ADC involve more than one type of abuse.

Older people

The most commonly reported types of alleged abuse in relation to older people in April – June 2022 were psychological abuse and neglect.



⁴ For the purposes of our analysis, 'relatives' does not include the adult's spouse/partner or ex-spouse/partner.

Table 5: Type of alleged abuse of the older person in reports to the ADC, April-June 2022⁵

Table 3. Type of alleged abuse of the older person in reports to the ADC, April-Jul		
Type of alleged abuse	Number of	% of all
	allegations	allegations
Psychological abuse	468	38.8
(Mainly verbal abuse; and preventing or restricting access to		
family/others)		
Neglect	315	26.1
(Mainly failure to meet the person's support needs; and medical		
neglect)		
Financial abuse	314	26
(Mainly financial exploitation; and misuse of Power of Attorney/		
Enduring POA)		
Physical abuse	77	6.4
(Mainly threat of harm; and hitting/kicking/punching)		
Sexual abuse	7	0.6
(Mainly sexual assault)		
Other	26	2.2
Total allegations in reports about older people	1,207	100

The most common allegations reported in relation to older people related them being subject to verbal abuse; not having their support needs met; being financial exploited; and being prevented or restricted from having access to family and others.

Table 6: Leading reported allegations in relation to older people, April-June 2022

	Reported allegation	Number of cases
1.	Psychological abuse – verbal abuse	184
2.	Neglect – failure to meet the adult's support needs	162
3.	Psychological abuse – other psychological abuse	106
4.	Financial exploitation	102
5.	Psychological abuse – preventing or restricting access to family/others	75
6.	Financial abuse – misuse of Power of Attorney/ Enduring Power of Attorney	66
7.	Financial abuse – theft	64
8.	Psychological abuse – preventing or restricting access to supports and services	48
9.	Financial abuse – other financial abuse	46
9.	Neglect – medical care	46

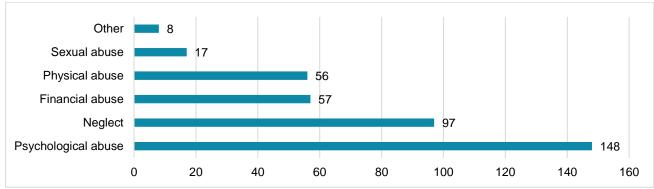
Adults with disability

The most commonly reported types of alleged abuse in relation to adults with disability in April – June 2022 were psychological abuse, followed by neglect.

Figure 13: Number of allegations in reports to the ADC about adults with disability, by abuse type, April-June

⁵ The data captures all matters in which that type of abuse has been reported; in the majority of matters, more than one type of abuse is reported.

2022



Type of alleged abuse	Number of	% of all
	allegations	allegations
Psychological abuse	148	38.6
Mainly verbal abuse; and preventing/restricting the person's access to supports/services		
Neglect	97	25.3
(Mainly failure to meet the person's support needs; and medical neglect)		
Financial abuse	57	14.9
(Mainly financial exploitation; other financial abuse; and theft)		
Physical abuse	56	14.6
(Mainly hitting/ kicking/ punching; and threat of harm)		
Sexual abuse	17	4.4
(Mainly sexual touching)		
Other	8	2.1
Total allegations in reports about adults with disability	383	100

The most common allegations reported in relation to adults with disability related to them being subject to verbal abuse; not having their support needs met; being prevented from accessing necessary supports or services; and being physically assaulted.

Table 8: Leading reported allegations in relation to adults with disability, Jan-Mar 2022

	Reported allegation	Number of cases
1.	Psychological abuse – verbal abuse	58
2.	Neglect – failure to meet support needs	48
3.	Psychological abuse – other psychological abuse	36
4.	Psychological abuse – preventing or restricting access to supports and services	27
5.	Physical abuse – hitting/kicking/punching	20
6.	Neglect – medical care	17

⁶ The data captures all matters in which that type of abuse has been reported; in the majority of matters, more than one type of abuse is reported.

6.	Financial exploitation	17
8.	Physical abuse – other physical abuse	13
9.	Financial abuse – theft	11
10.	Psychological abuse – making excessive or degrading demands	10

6. Actions/outcomes

6.1 Primary action by ADC (closed reports)

The ADC closed 970 reports in April – June 2022. Most of the reports (761; 78.5%) were handled at an early point by providing assistance and support to the caller, referring matters to other appropriate parties, and providing early case coordination to the adult.

In 174 reports closed in this period (17.9%), the primary action taken by the ADC involved further work on the report, including making inquiries; working with the adult and other parties to address risks and improve outcomes; referring the matter to NSW Police; and/or investigating.

6.2 Person outcomes

In relation to the 970 reports closed in April – June 2022, key outcomes for the older people and adults with disability included that their views and wishes were ascertained and respected; they were assisted to access necessary supports; and they moved to alternative accommodation.

Table 9: Leading outcomes for the person the subject of a report to the ADC, reports closed April-June 2022

Payan automas for the person the subject of a report to the ADC, reports closed April-Julie		
Person outcomes	Number of cases ⁷	
Will and preference of Person ascertained	131	
Will and preference of Person respected/upheld	119	
Referral or help to access aged care supports	17	
Review or assessment of disability supports	17	
Change in accommodation	17	
Referral or help to access other supports	15	
Other police/justice action	13	
Review or assessment of aged care supports	13	
Disability supports provided or increased	13	
Aged care supports provided or increased	12	
Referral or help to access disability supports	11	
Referral or help to access legal support	9	
Guardian appointed	9	

6.3 Subject of allegation outcomes

For the 970 reports closed during this quarter, key outcomes in relation to the subject of allegation included that actions were taken to reduce or manage their contact with and

⁷ There can be multiple outcomes for an individual.

access to the adult with disability/ older person (including through an ADVO). In appropriate cases, subjects of allegation were also provided with education or advice, and linked to additional supports.

Table 10: Leading outcomes in relation to the subject of allegation in a report to the ADC, reports closed April-June 2022

Subject of allegation outcomes	Number of cases ⁸
Education or advice provided	167
Linked to/received more support	19
Reduced/supervised access to Person	5
ADVO put in place	5
Removal as other authority	4
Criminal charges	2
APVO put in place	2
Removed as NDIS nominee	1
Removed from premises	1
Prevented from access to Person	1

⁸ There can be multiple outcomes in relation to an individual.