South Eastern Sydney

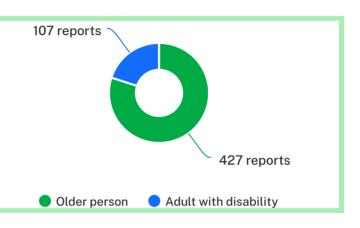
Bayside, Georges River, Randwick, Sutherland Shire and Woollahra



The Ageing & Disability Commission (ADC) received **534** reports of alleged abuse, neglect or exploitation of an older person or adult with disability across South Eastern Sydney in 2020-2022*.

80%

of reports received in this region related to an older person*



Of reports related to

adults with disability*

50%

were male

Of reports related to

older people*

were female

52% of reports about adults with disability were made by a paid



of reports about older people came 28%

from a paid worker^

of reports came from the adult

child of the older person

of reports came from the older 15% person experiencing abuse



8



reports were about an adult who identified as Aboriginal or Torres Strait Islander~

66

reports involved an adult who spoke a language other than English at home, with **Greek and Portuguese*** the most commonly reported language



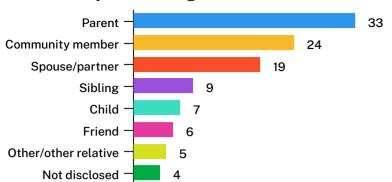


[^]A paid worker is defined as a formal paid support worker, for example an NDIS support worker or CHSP provider.

[~] People who identify as Aboriginal or Torres Strait Islander and who are over 18 with disability, or an older person 50+



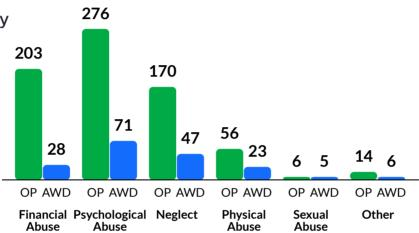
Reports about the abuse of adults with disability most commonly involved a parent* as the subject of allegation



of reports about older people involved family members, mainly adult children followed by a paid worker,* as the subject of allegation



The most commonly reported types of abuse towards older people (OP) were verbal abuse. failure to meet support needs and financial exploitation*'



The most commonly reported types of abuse towards adults with disability (AWD) were failure to meet support needs, verbal abuse and restricting access to supports/services*`

What else do we know about the South Eastern Sydney region?

11% of the population are over the age of 65₁



1.2% of the population identified as **Aboriginal or Torres** Strait Islander (ATSI)1



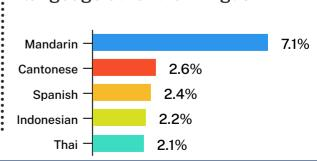
53% of all households are family households 37% are single person households and 11% are group households₂



40% of households speak a language other than English₂



Mandarin is the most common language other than English₂



[`]The ADC classifies abuse into 5 broad categories, with a list of signs to indicate the type of alleged abuse reported. 1 2021 Census data by LGA (QuickStats)



