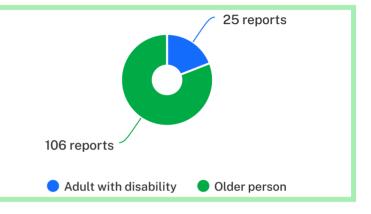
Port Macquarie-Hastings



The Ageing & Disability Commission (ADC) received **131** reports of alleged abuse, neglect or exploitation of an older person or adult with disability from Port Macquarie-Hastings in 2020 - 2022*.

81%

of reports received in this LGA related to an older person*



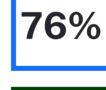
Of reports relating to adults with disability*

were female

76%

Of reports relating to older people*

were female



of reports about adults with disability were made by a paid worker^



of reports about older people came from 29%

the adult child of the older person

of reports came from a 28%

paid worker

of reports came from the older **17%** person experiencing abuse



report was about an adult who identified as Aboriginal or Torres Strait Islander~



report involved an adult who spoke a language other than English at home*





[^]A paid worker is defined as a formal paid support worker, for example an NDIS support worker or CHSP provider. ~ People who identify as Aboriginal or Torres Strait Islander and who are over 18 with disability, or an older person 50+



Reports about adults with disability **most** commonly involved a parent* as the subject of allegation

Parent — 10

Spouse — 6

Friend — 3

Community Member — 2

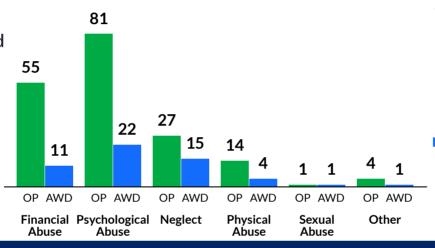
Child — 2

Other — 2

of reports about older people involved family members, mainly adult children followed by the adult's spouse or partner,* as the subject of allegation



The most commonly reported types of abuse towards older people (OP) were verbal abuse, financial exploitation, and restricting access to family/others*`



The most commonly reported types of abuse towards adults with disability (AWD) were verbal abuse, restricting access to supports / services and failure to meet support needs*`

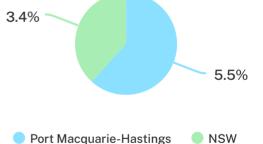
What else do we know about the Port Macquarie-Hastings community?

29% of the population are over the

age of 65₁



5.5%of the population identified as Aboriginal or Torres Strait Islander (ATSI)₁



68% of all households are family households 28% are single person households and 3% are group households²



5%
of households speak a language
other than English2



