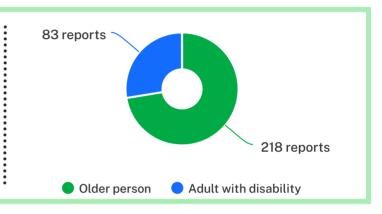
Lake Macquarie



The Ageing & Disability Commission (ADC) received **301** reports of alleged abuse, neglect or exploitation of an older person or adult with disability from Lake Macquarie in 2020-2022*.

72%

of reports received in this LGA related to an older person*



Of reports relating to adults with

were female

disability* **65**%

Of reports relating to older people*

were female



of reports about adults with 61% disability were by a paid worker^



of reports about older people came 41%

from a paid worker^

of reports came from the adult 21%

child of the older person

of reports came from the older person experiencing abuse



12

reports were about an adult who identified as Aboriginal or Torres Strait Islander~

10

reports involved an adult who spoke a language other than English at home with Italian and Polish being the most common language reported





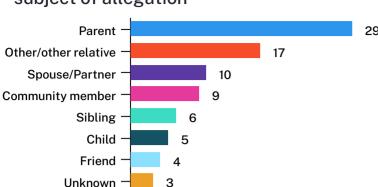
[~] People who identify as Aboriginal or Torres Strait Islander and who are over 18 with disability, or an older person 50+



^{*} Information taken from the Ageing & Disability Commission data on reports received between 1 January 2020 - 31 December 2022 where the location of the adult identified in the report was known.

A paid worker is defined as a formal paid support worker, for example an NDIS support worker or CHSP provider.

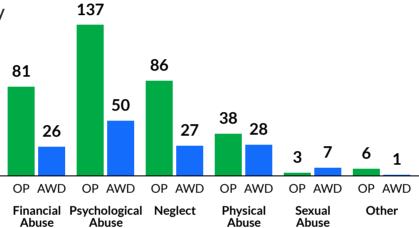
Reports about adults with disability most commonly involved a parent* as the subject of allegation



of reports about older people involved family members, mainly adult children followed by community members,* as the subject of allegation



The most commonly reported types of abuse towards older people (OP) were verbal abuse. failure to meet support needs and financial exploitation*`



The most commonly reported types of abuse towards adults with disability (AWD) were verbal abuse, restricting access to supports and failure to meet support

What else do we know about the Lake Macquarie community?

of the population are over the age of 65₁



5.5% of the population identified as **Aboriginal or Torres** Strait Islander (ATSI)1



73% of all households are

family households 25% are single person households and 3% are group households₂



7.2% of households speak a language other than English₂



Mandarin is one of the common languages other than English spoken at home2

Lake Macquarie

